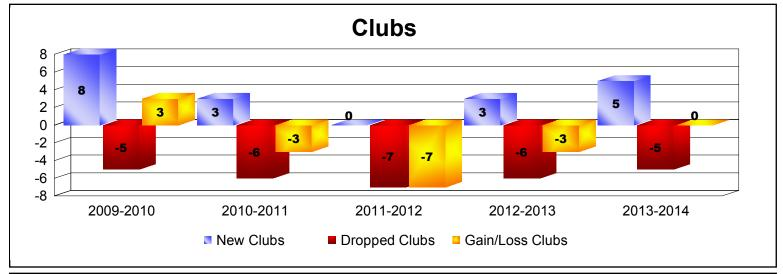
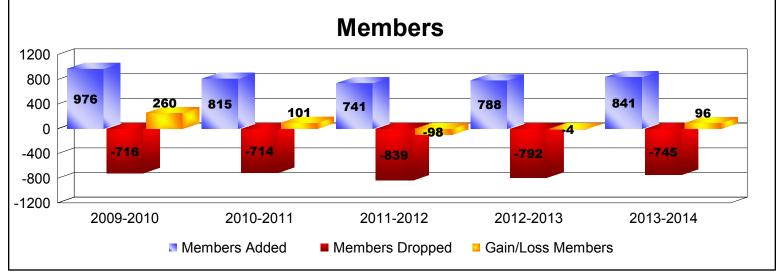
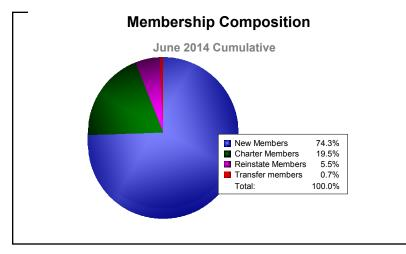
District 323 B

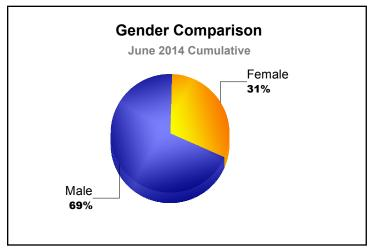
As of June 2014 Cumulative

Year	New Clubs	Dropped Clubs	Gain/ Loss Clubs	New Members	Charter Members	Reinstate Members	Transfer Members	Total Member Added	Total Members Dropped	Gain/ Loss Members
2009-2010	8	-5	3	670	233	61	12	976	-716	260
2010-2011	3	-6	-3	659	118	25	13	815	-714	101
2011-2012	0	-7	-7	694	0	38	9	741	-839	-98
2012-2013	3	-6	-3	622	69	91	6	788	-792	-4
2013-2014	5	-5	0	625	164	46	6	841	-745	96
Average	4	-6	-2	654	117	52	9	832	-761	71









MBR0065 Page 1 of 1 9/2/2014 12:30:29PM